BETA EXCLUSIVE WEBINAR Benefit Tracking ChamberMaster/MemberZone

February 2020







Introductions





Clara NavinProduct Manager



Brenda Lundeen *Product Manager*



Cheri Petterson *Training & Documentation Manager*



Jill Borg Customer Support Representative

Agenda



Introductions Meet the Team on Today's Webinar

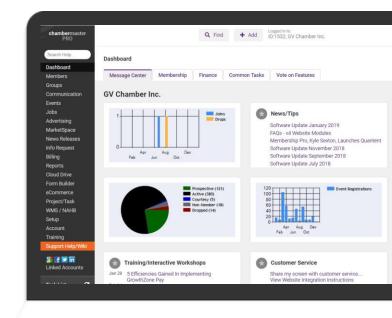
Benefit Tracking Introduction to Benefit Tracking

How to Setup/Manage Benefit Tracking

Beta Group Support Plan

Beta Group Goals/Timeline

Closing Beta Group Feedback Request/Closing Thoughts





INTRODUCTION TO BENEFIT TRACKING



Brenda Lundeen *Product Manager*

Introduction to Benefit Tracking



Tiered dues provide a "your way" approach to membership. -- Frank Kenny

Providing value to your members in unique offerings that meet their needs.

Requires detailed recordkeeping!

Benefit tracking provides an easy and efficient way for you to track member benefits, their availability, and use

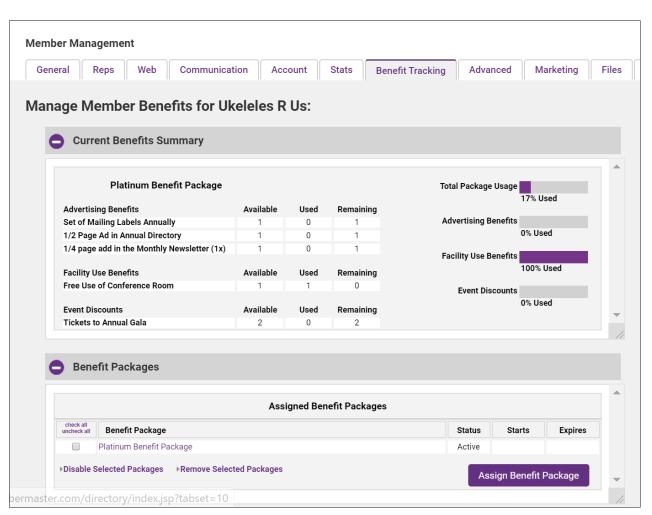


Introduction to Benefit Tracking



Benefit tracking includes ability to:

- Setup the benefit items and packages for membership types
- Assign the member benefit packages individually or in mass
- Show those items as available, used, or remaining on their account
- Automatically track the use of free and/or discounted event benefits
- Manually record use of other benefit items used including the date, who used it, and other important notes
- Ability to view and report on how many items a member has remaining





SETUP/MANAGE BENEFIT TRACKING



Cheri Petterson
Training & Documentation Manager

Setup/Manage Benefit Tracking



Define Benefit Packages

Setup Benefit Items

Setup Benefit Categories

Assign Benefit Package to Members

Track Benefits

- Manually
- Event Registrations

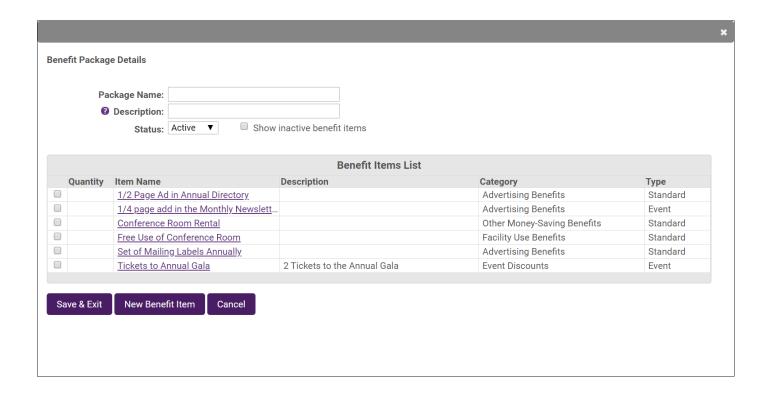
Reporting

Define Benefit Packages



Setup > Setup Benefit Packages > New Benefit Package

WIKI: <u>Define Benefit Packages</u>



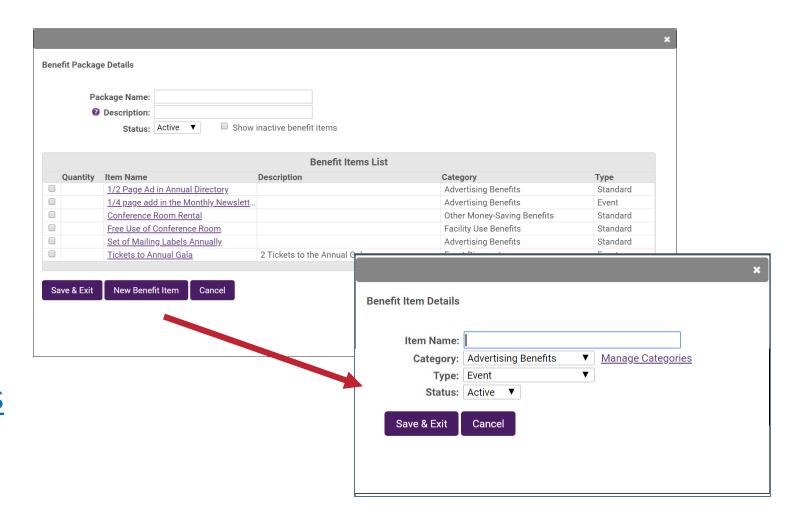
Define Benefit Items



Within a Benefit Package, click **New Benefit Item**

- Categories are a way to organize your benefits
- Type will drive whether the benefit item is used for an event or standard use

WIKI: Add New Benefit Items



Benefit Packages



WIKI: Copy a Benefit Package

Package Name	Description	
Bronze Package	Bronze Package	Copy
Gold Package	Benefits for Gold Members	Copy
Silver Package	Benefits for Silver Members	Copy

Best Practice: The copy function will also be useful in creating different packages each year. We do not recommend that you simply adjust an existing package if you wish to introduce changes from year to year. **We recommend that you create a new package vs. editing an existing package.**

Benefit Packages



Add/Remove a Benefit Item to an Existing Benefit Package (and cascade to members who have already been assigned the benefit package)

his package	Show only items selected for	Status: Active Show inactive benefit items	Package Name: Gold Membership Package ② Description: Status: Active ▼ ■ Show inactive	
	List	Benefit Iter		
Туре	Category	Item Name	Quantity	
Standard	Advertising Benefits	1/2 Page Ad in Annual Directory	1	
Event	Advertising Benefits	1/4 page add in the Monthly Newsletter (1x)	1	
Standard	Other Money-Saving Benefits	Conference Room Rental		
Standard	Facility Use Benefits	Free Use of Conference Room	1	
Standard	Advertising Benefits	Set of Mailing Labels Annually	1	
Event	Event Discounts	Tickets to Annual Gala	1	
Stal Stal	Advertising Benefits Other Money-Saving Benefits Facility Use Benefits Advertising Benefits	1/4 page add in the Monthly Newsletter (1x) Conference Room Rental Free Use of Conference Room Set of Mailing Labels Annually	1 1 1 1	

WIKI: Add/Remove Benefit from Existing Package

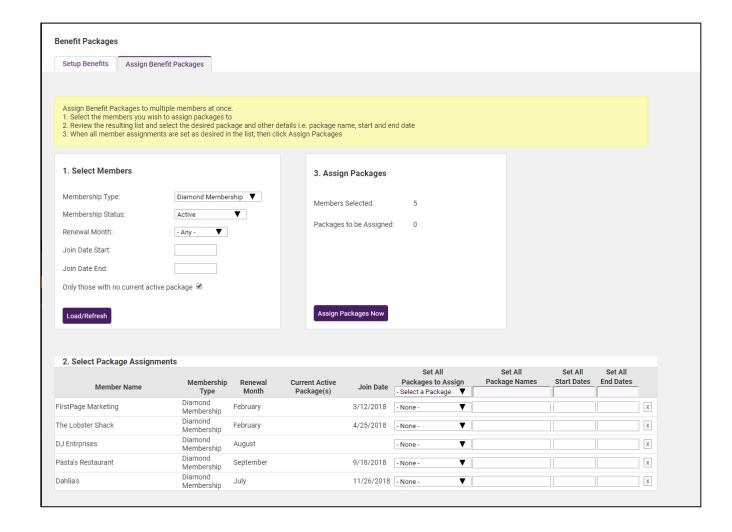
Assign Benefit Package to Members



In Bulk: Setup > Setup Benefit Tracking > Assign Benefit Packages

WIKI: Assign Benefit Package to

Members – In Bulk

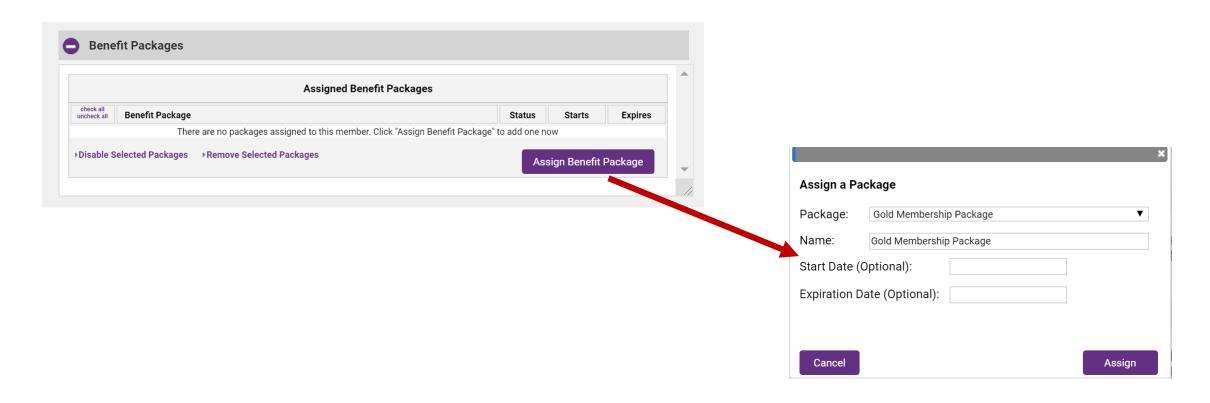


Assign Benefit Package to Members



Individually: From the Member's Benefit Tracking tab

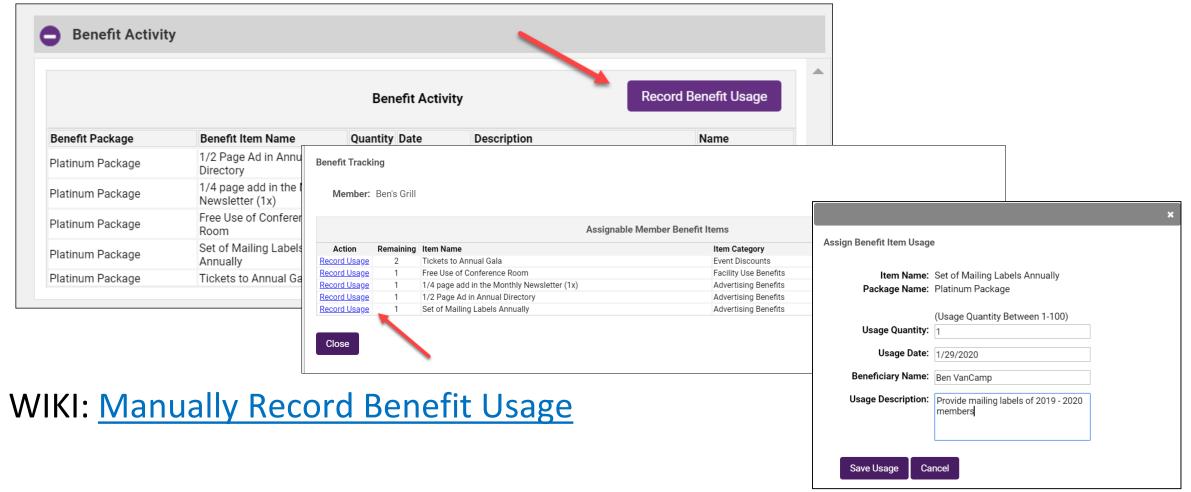
WIKI: Assign Benefit Packages to Members Individually



Track Standard Benefits



Standard Benefits are manually tracked on the member's Benefit Tracking tab

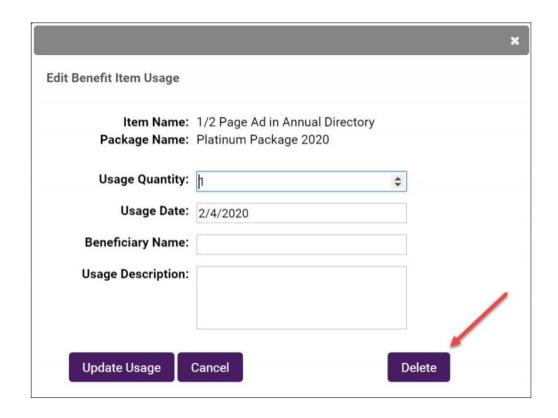


Manage Benefit Usage



Delete a benefit usage: your staff has incorrectly recorded a benefit usage, you have the ability to delete the benefit usage item

WIKI: <u>Delete a Benefit Usage</u>

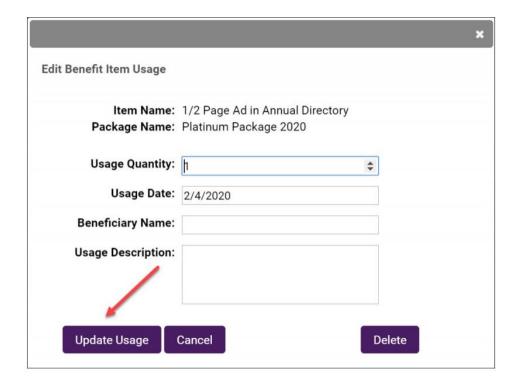


Manage Benefit Usage



Edit a Benefit Usage: your staff has incorrectly recorded a benefit usage, you have the ability to update/edit the usage

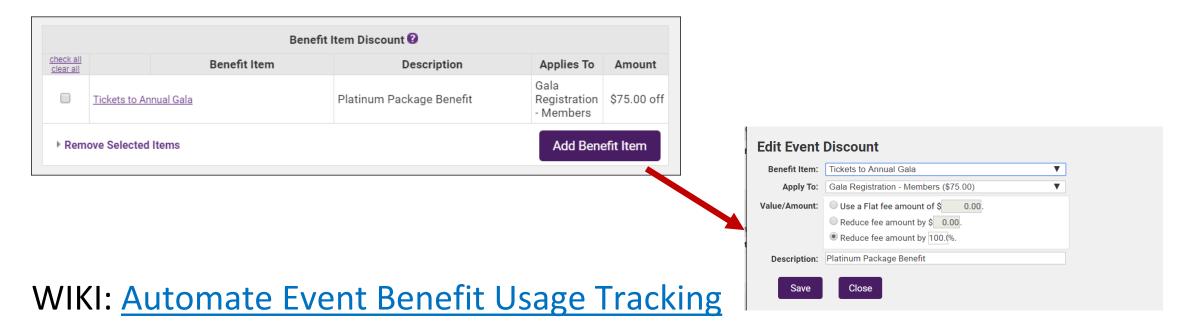
WIKI: Edit a Benefit Usage



Track Event Benefits



If benefits that you provide your member include free or discounted event registrations, you can automate the tracking process by creating a **Benefit Item Discount** for your event.



18

Track Event Benefits



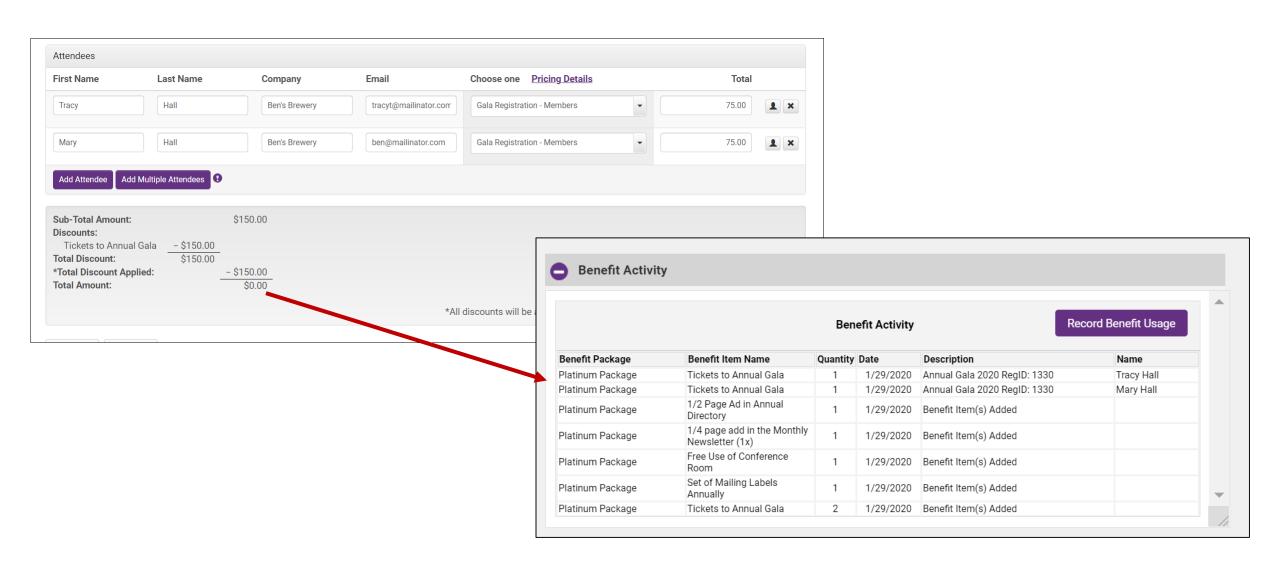
How it Works...

When a member has the event benefit item included, during registration a Benefit Item drop-down will be displayed.

When the benefit is used, the benefit tracking will automatically be updated on the members record.

Track Event Benefits





Manage Packages when Dropping Members



When a member is dropped you will have the option to disable the Benefit Package

WIKI: <u>Disable a Benefit Package on Member Drop</u>

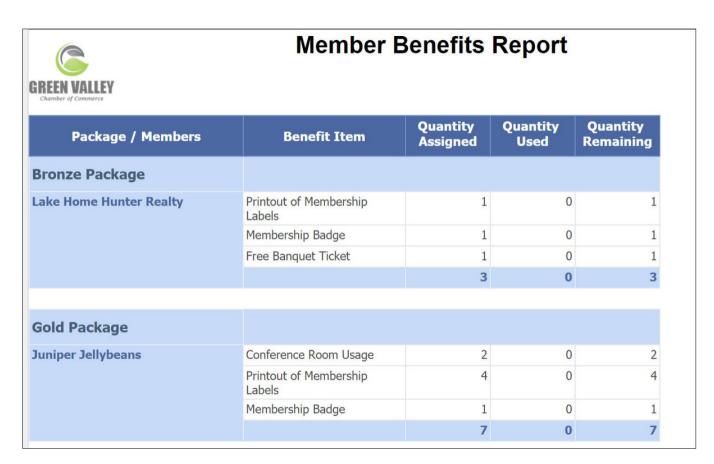
Benefit Packages		
Package	Package Status	
Platinum Package 2020 (Platinum Package)	Set as Disabled ▼	

Benefit Tracking Report



The Member Benefits Report can be used to review your members' current benefit packages and usage

WIKI: Reporting Benefit Usage





BETA GROUP SUPPORT PLAN

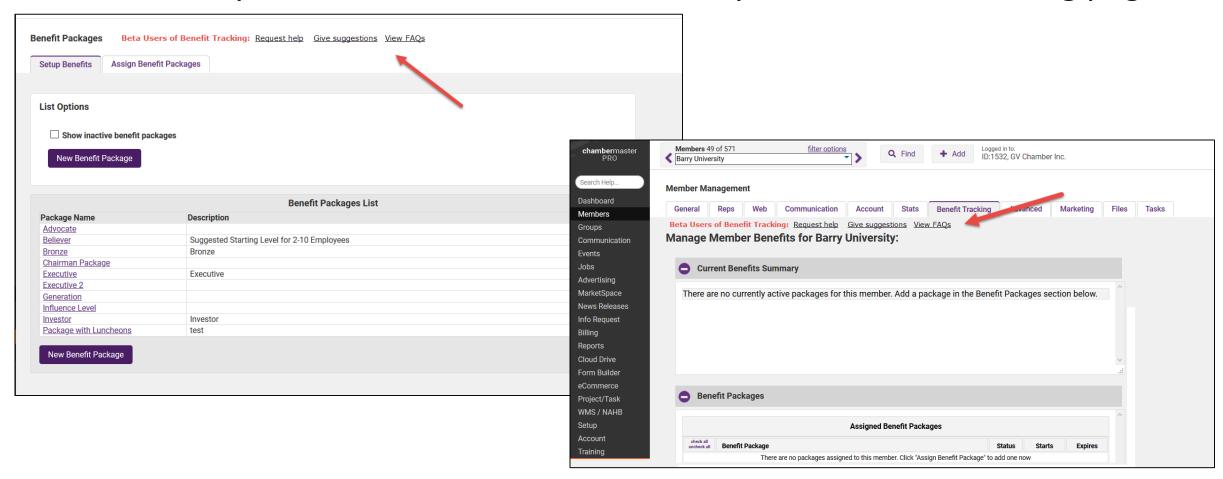


Clara Navin
Product Manager

Support Options During Beta Time Period



To make it easy, links included on the commonly used benefit tracking pages.



Support Options During Beta Time Period



- Webinar Recording (made available after this training)
- Support Wiki
- Email support via <u>support@growthzone.com</u>
 - Subject line: Benefit tracking beta group
- •Response time may be 1-2 days
 - If urgent, please indicate that immediately in the title of the ticket thanks!
- •Email support is limited to the 2 individuals that were on the questionnaire



BETA GROUP GOALS/TIMELINE



Clara Navin
Product Manager

Beta Group Time Line



- Benefit Tracking selection will be available in your database by tomorrow
- Begin creating and assigning benefit packages immediately
- Beta Testing is expected to run thru end of March
- Feedback will be requested periodically during beta period



BETA GROUP FEEDBACK



Clara Navin
Product Manager

Feedback Link



We'll be periodically asking you for your feedback, but you don't need to wait until then. Provide feedback at any time, by clicking the link below:

https://growthzone.growthzoneapp.com/ap/Form/Fill/LxRKVfxp

Thank You!

chambermaster & memberzone

